Computational Structures in Data Science

INSTRUCTIONS

- Do NOT open the exam until you are instructed to do so!
- You must not collaborate with anyone inside or outside of C88C.
- You must not use any internet resources to answer the questions.
- If you are taking an online exam, at this point you should have started your Zoom / screen recording. If something happens during the exam, focus on the exam! Do not spend more than a few minutes dealing with proctoring.
- When a question specifies that you must rewrite the completed function, you should **not** recopy the doctests.
- The exam is closed book, closed computer, closed calculator, except your hand-written 8.5" x 11" cheat sheets of your own creation and the official C88C Reference Sheet

Full Name	
Student ID Number	
Official Berkeley Email (@berkeley.edu)	@berkeley.edu
What room are you in?	
Name of the person to your left	
Name of the person to your right	
By my signature, I certify that all the work on this exam is my own, and I will not discuss it with anyone until exam session is over. (please sign)	

POLICIES & CLARIFICATIONS

- If you need to use the restroom, bring your phone and exam to the front of the room.
- For fill-in-the-blank coding problems, we will only grade work written in the provided blanks.
- Unless otherwise specified, you are allowed to reference functions defined in previous parts of the same question.
 - You must include all answers within the boxes.
 - Online Exams: You may start your exam as soon as you are given the password.
 - You may have a digital version of the C88C Reference Sheet, but no other files.
 - Exam Clarifications: https://tinyurl.com/clarifications-sp23
 - $\ Reference \ Sheet: \ https://tinyurl.com/mt-reference$

1. (5.0 points) ConceptMan

 $\label{eq:conceptMan} \mbox{ ConceptMan is a superhero who answers multiple choice questions on the Spring 2023 CS 88 Final. Help ConceptMan answer these multiple choice questions on the Spring 2023 CS 88 Final!$

```
(a) (1.0 pt)
    d = \{1:2\}
    try:
        print(d[1])
    except NameError as e:
        print('nyaooooooooooooooo')
    except KeyError as e:
        print('donkey')
    except ZeroDivisionError as e:
        print('Wowzas!')
    ○ Wowzas!
    \bigcirc donkey
    \bigcirc nyaoooooooooooooooooo
    \bigcirc 2
    \bigcirc None
(b) (1.0 pt)
    d = \{1:2\}
    try:
        print(d[2])
    except NameError as e:
        print('nyaoooooooooooooooo')
    except KeyError as e:
        print('donkey')
    except ZeroDivisionError as e:
        print('Wowzas!')
    \bigcirc donkey
    ○ Wowzas!
    \bigcirc None
    0 2
```

(d) (1.0 pt) Consider this implementation of a Link from lecture. No other methods are implemented.

```
class Link:
    empty = ()
    def __init__(self, first, rest=empty):
        self.first = first
        self.rest = rest
```

Does the following code follow the programming principles we learned in class?

x = Link(1, Link(2))
x.rest.rest = 3

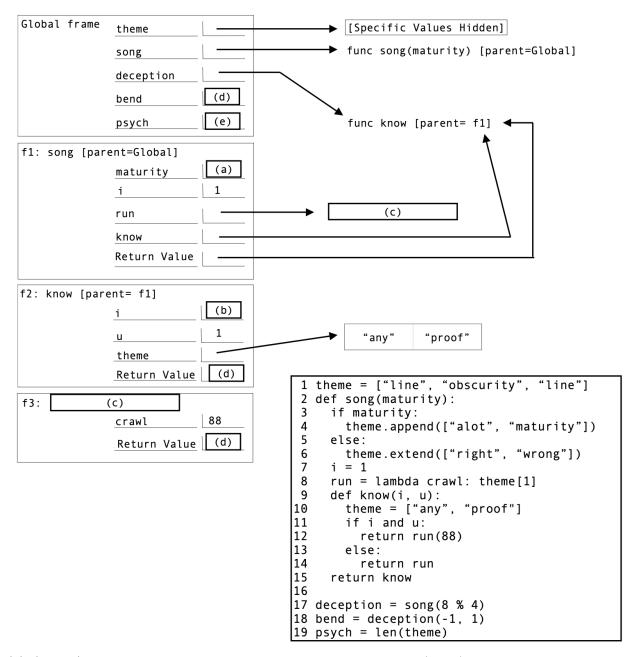
- \bigcirc No, because this would result in an invalid Link object.
- \bigcirc Yes, because the code is syntactically correct.
- \bigcirc Yes, because the code uses the attributes of the class.
- No, because while directly setting the data value of the first Link is acceptable, doing so for later Links requires a setter method.

(e) (1.0 pt) Which SQL keyword is used to filter the groups created by GROUP BY?

- \bigcirc WITH
- \bigcirc having
- ⊖ select
- WHERE

2. (10.0 points) Psych!

Fill in the blanks to complete the environment diagram. All the code used is in the box to the right, and the code runs to completion. Boxes with the same label will have the same value.



(a) (2.0 pt) What is the value of the variable maturity in frame f1? (box a)

(b) (2.0 pt) What is value of bend at the end of the environment diagram (box d)?

- ("alot", "maturity"]
- "alot"
- "obscurity"
- "proof"
- 🔘 "any"
- "wrong"
- \bigcirc "line"

(c) (2.0 pt) What is value of i in frame 2 at the end of the environment diagram (box b)?

- "proof"
- "obscurity"
- 🔘 "any"
- \bigcirc "line"
- "alot"
- ("alot", "maturity"]
- "wrong"

(d) (2.0 pt) What function is being called in the f3 frame? (box c)

- \bigcirc func know [parent = f2]
- func song [parent = global]
- func lambda <line 8> [parent = f2]
- func lambda <line 8> [parent = f1]
- func know [parent = f1]

(e) (2.0 pt) What is value of psych at the end of the environment diagram (box e)?

3. (8.0 points) What Would Python Do (WWPD)

For each expression below, select the output displayed by the interactive Python interpreter when the expression is evaluated. If an error occurs, select "Error".

```
>>> func = lambda x, y: add(mystery(x), y)
>>> def add(x, y):
        return x + y
. . .
>>> def cond(x):
        return x < (lambda y: y / x)(18)
. . .
>>> def mystery(x):
. . .
        arr = [1, 4, 5, 2, 3]
        return (lambda x: (arr[-1] * x))(x)
. . .
        x += 1
. . .
(a) (1.5 pt)
    >>> mystery(0)
    ○ Error
    0 12
    0 6
    0 0
(b) (1.5 pt)
    >>> mystery(2)
    0 6
    \bigcirc 0
    0 12
    ⊖ Error
(c) (1.5 pt)
    >> cond(0)
    🔘 True
    ○ Error
    \bigcirc False
(d) (1.5 pt)
    >> cond(9)
    ○ Error
```

- 🔘 True
- \bigcirc False

- (e) (2.0 pt)
 - >>> func(4, -2)
 -) 18
 - \bigcirc Error
 - 0 14
 - 10

4. (4.0 points) Bugging Out

We are writing the function cumulative_link which accepts a linked list lnk as input and *mutates* it such that each node is the sum of all nodes to the right in the old lnk. An example of the desired behavior is below:

```
>>> lnk = Link(1, Link(2, Link(3)))
>>> cumulative_lnk(lnk)
>>> lnk
Link(6, Link(5, Link(3)))
```

Below is a buggy implementation of cumulative_link. Answer the following questions with this implementation in mind. Hint: It can be helpful to draw out the linked lists to follow the execution of the code. The inputs are small enough that this should be possible!

```
1. def cumulative_link(lnk):
2. if lnk.rest is Link.empty:
3. return
4. else:
5. cumulative_link(lnk.rest)
6. lnk.first = 1 + lnk.rest.first
```

(a) (1.0 pt) Select the value of lnk such that buggy cumulative_link(lnk) mutates lnk correctly and does not error.

 \bigcirc lnk = Link(1, Link(1, Link(5)))

- \bigcirc lnk = Link("s", Link("u", Link("m")))
- lnk = Link("h", Link("i", Link(88)))
- (b) (1.0 pt) Select the value of lnk such that buggy cumulative_link(lnk) causes an error.
 - lnk = Link("h", Link("i", Link(88)))
 - \bigcirc lnk = Link(1, Link(1, Link(5)))
 - \bigcirc lnk = Link("s", Link("u", Link("m")))
- (c) (1.0 pt) Select the value of lnk such that buggy cumulative_link(lnk) mutates lnk incorrectly and does not error.
 - \bigcirc lnk = Link(1, Link(1, Link(5)))
 - lnk = Link("s", Link("u", Link("m")))
 - lnk = Link("h", Link("i", Link(88)))
- (d) (2.0 pt) The bug in this function can be fixed by modifying one line of code. Indicate which line you are changing, and how you will replace it.

5. (7.0 points) Multi-Caller

(a) (7.0 pt) You're writing a function for people who are too lazy to call functions themselves. Write the multi_caller function, which will take in functions (a list of two-argument functions) and return a function apply. This apply function takes in arguments (a list of two-element lists) and returns a new list containing the outputs from calling each function in functions on its respective arguments in arguments.

The first and second arguments for the function at functions[i] will be the first and second elements of the list at arguments[i] respectively. You can assume that functions and arguments will always have the same length.

```
def multi_caller(functions):
  .....
  >>> add = lambda a, b: a + b
  >>> sub = lambda a, b: a - b
  >>> mul = lambda a, b: a * b
  >>> functions = [add, sub, mul]
  >>> apply = multi_caller(functions)
  >>> arguments = [[2, 5], [10, 5], [11, 8]]
  >>> apply(arguments) # [add(2,5), sub(10, 5), mul(11, 8)]
  [7, 5, 88]
  .....
  def apply(arguments):
    result = _____
    for i in range(_____)
       func = _____
       args = _____
       output = _____
       _____
    return _____
  return _____
 def multi_caller(functions):
   def apply(arguments):
      result = _____
      for i in range(_____)
        func = _____
         args = _____
         output = _____
         _____
      return _____
   return _____
```

6. (6.0 points) Product of List

(a) (6.0 pt) Given a nested list, return the product of all the elements using recursion. For an empty list, the product returned should be 1.

Hint: The isinstance function will be useful!

To review, isinstance takes in two arguments: an instance and the name of a class. isinstance returns True if the first argument is an instance of the class of the second argument, and False otherwise. Lists belong to the list class.

```
def nested_product(lst):
  .....
  >>> lst = [2, 3, [4, 1, [5], 1]]
  >>> nested_product(lst)
  120 # 2 * 3 * 4 * 1 * 5 * 1
  >>> lst2 = [1, [2, [3]]]
  >>> nested_product(lst2)
  6
  >>> nested_product([])
  1
  .....
  if not lst:
     return _____
  if _____:
     return _____ * _____
  else:
     return _____ * _____
 def nested_product(lst):
    if not lst:
      return _____
    if _____:
      return _____ * _____
    else:
      return _____ * _____
```

7. (4.0 points) Test Distribution

(a) (4.0 pt) Given a list of test scores that range from 0 to 100, create a function that returns a dictionary distribution that contains bins of test scores in 10s, and the percentage of scores in those bins. Your dictionary should have keys 0, 10, 20, 30, ..., 90, each corresponding to one bin in the distributionogram.

Bin 0 should hold the percentage of test scores that were between 0-10 (excluding 10), bin 10 should hold the percentage of test scores that were between 10-20 (excluding 20), etc.

You do not need to include bins with no test scores, and order of bins do not matter.

```
def dist_dictionary(scores):
   .....
   >>> test_scores = [11.2, 13.4, 6, 78.5, 92.6]
   # 11.2 and 13.4 belong in the 10 bin as they fall between 10-20 (excluding 20)
   # 6 belongs in the 0 bin as it falls between 0-10 (excluding 10)
   # 78.5 belongs in the 70 bin as it falls between 70-80 (excluding 80)
   # 92.5 belongs in the 100 bin as it falls between 90-100 (excluding 100)
   >>> dist = dist_dictionary(test_scores)
   >>> dist
   \{0:0.2, 10:0.4, 70:0.2, 90:0.2\}
   .....
   distribution = {}
   for score in scores: # getting counts of scores
      bin = _____
      if bin in distribution:
          _____
      else:
          _____
   for bin in distribution: # making every value into a decimal value
         -----
   return distribution
  def dist_dictionary(scores):
     distribution = {}
     for score in scores: # getting counts of scores
        bin = _____
        if bin in distribution:
               _____
        else:
            _____
     for bin in distribution: # making every value into a decimal value
         _____
     return distribution
```

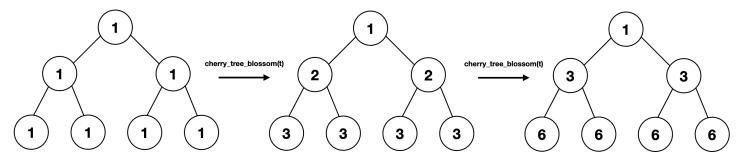
8. (5.0 points) Cherry Tree Blossom

In memory of the full blossom of the cherry trees on campus, you decided to write a function that simulates this process.

A cherry tree is a **Tree** instance where each node contains an integer value.

When a tree blossoms, start from the top of the tree and increment every node's value by its parent's value. The root node of the tree will not be incremented.

Implement cherry_tree_blossom, which takes in a Tree instance and makes it blossom by mutating the tree given. The doctests are depicted here:



Note: The two bottom lines given are meant to be indented so that they are inside the for loop. You cannot use more lines than given.

```
def cherry_tree_blossom(t):
   .....
   >>> t = Tree(1, [Tree(1, [Tree(1), Tree(1)]), Tree(1, [Tree(1), Tree(1)])])
   >>> print(t)
   1
    1
      1
      1
    1
      1
      1
   >>> cherry_tree_blossom(t)
   >>> print(t)
   1
    2
      3
      3
    2
      3
      3
   >>> cherry_tree_blossom(t)
   >>> print(t)
   1
    3
      6
      6
    3
      6
      6
   .....
   for _
        -----:
           _____
```

(a) (4.0 pt)

def che	rry_tree_blossom(t):	
for	:	

9. (8.0 points) Out of Order

(a) (8.0 pt) You are very picky about your linked lists and need them to be sorted. Given a linked list lnk containing integers, write the function out_of_order that returns the number that breaks the sorted property in lnk. In addition, the function should mutate lnk to skip over the value. If lnk is already sorted, return None without mutating lnk.

In order for lnk to follow the sorted property, all of its values must be larger than or equal to the value before it.

You can assume that lnk will have a maximum of one value that breaks the sorted property. Further, you can assume that after you remove the unsorted value, lnk will be sorted.

```
def out_of_order(lnk):
  .....
  >>> lnk1 = Link(1, Link(2, Link(2, Link(0))))
  >>> out_of_order(lnk1)
  0
  >>> lnk1
  Link(1, Link(2, Link(2)))
  >>> lnk2 = Link(5, Link(3, Link(7, Link(9))))
  >>> out_of_order(lnk2)
  3
  >>> lnk2
  Link(5, Link(7, Link(9)))
  >>> lnk3 = Link(6, Link(7, Link(10, Link(11))))
  >>> out_of_order(lnk3) # lnk is already sorted, returns None
  >>> lnk3 # Not mutated
  Link(6, Link(7, Link(10, Link(11))))
  .....
  if _____:
    return _____
  if _____:
    unsorted_value = _____
    = _____=
    return _____
  return _____
 def out_of_order(lnk):
   if _____:
     return _____
   if _____:
     unsorted_value = _____
     _____ = _____
     return _____
   return _____
```

10. (15.0 points) Final Countdown

To make writing exams easier, C88C has decided to use Object-Oriented Programming.

Specifically, we have defined a Question class. Unfortunately, the class is incomplete! Each Question instance should have the following instance attributes:

- self.text: Contains the question text
- self.solution: Contains the question solution
- self.points: Contains the number of points the question is worth
- self.serial_no: The unique question serial number

```
class Question:
```

```
serial_no = 1000
def __init__(self, text, solution, points):
   >>> q1 = Question("True or False?", "False", 2)
   >>> q1.serial_no
   1000
   >>> q2 = Question("True or False?", "True", 1)
   >>> q2.serial_no
   1001
   >>> q1.grade("True")
   >>> q1.grade("False")
   2
   .....
   self.text = text
   self.solution = solution
   self.points = points
   self.serial_no = _____
   _____
def grade(self, student_sol):
   if _____:
      return _____
   else:
      return 0
```

(a) (2.0 pt) To ensure each Question instance gets a unique serial number, we have a class attribute Question.serial_no which stores the serial number for the next instance to be created.

Complete the constructor of the Question class to populate the instance attribute serial_no. Remember to update the class attribute serial_no so that subsequent calls to the constructor do not use the same serial number.

(b) (2.0 pt) In addition to storing question information, we want to be able to grade questions. Implement the method grade which accepts student_sol as an argument. If student_sol is equal to the question's solution, return the points that the question is worth. Else, return 0.

```
def grade(self, student_sol):
    if _____:
        return _____:
    else:
        return 0
```

(c) (2.0 pt) Now that we have a Question class, let's put some questions together into an Exam class!

```
class Exam:
   def __init__(self, questions, submissions):
      .....
      >>> q1 = Question("True or False?", "False", 2)
      >>> q2 = Question("True or False?", "True", 1)
      >>> final = Exam([q1, q2], [{1000: "False", 1001: "True"}, {1000: "False", 1001: "False"}])
      >>> final.scores # final.scores is empty initially
      []
      >>> final.total_score()
      3
      >>> final.grade_submission(final.submissions[0])
      3
      >>> final.scores # calling grade_submission does not modify final.scores
      []
      >>> final.grade_all()
      >>> final.scores # calling grade_all modifies final.scores
      [3, 2]
      .....
      self.questions = questions
      self.submissions = submissions
      self.scores = []
   def total_score(self):
      return sum([______ for q in _____])
   def grade_submission(self, submission):
      score = _____
      for _____:
         score += ______.grade(______)
      return score
   def grade_all(self):
      for _____:
         _____.append(_____)
```

Instances of the Exam class have the following instance attributes:

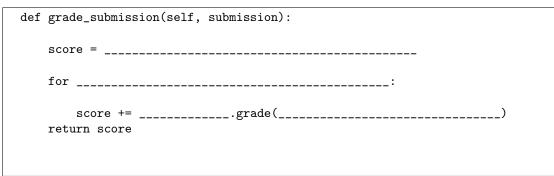
- self.questions: A list of Question instances that make up the exam
- **self.submissions**: A list of student submissions. Each submission is a dictionary mapping a question serial number to the student's answer.
- self.scores: A list containing student submission scores

Implement the method total_score which returns the total points that can be scored on the exam. The total score is equal to the sum of the points values of all questions on the Exam.


```
def total_score(self):
    return sum([______ for q in
_____])
```

(d) (3.0 pt) Implement the method grade_submission which take in a student's submission and returns the score the student scored. As mentioned previously, each submission is a dictionary mapping a question serial number to the student's answer. Each submission will contain all questions on the exam.

Each student's overall score is equal to the sum of their question scores. Recall: to get a student's score on a question we can use the .grade() method.



(e) (3.0 pt) Implement the method grade_all which adds the overall scores of all submissions to the self.scores list. The grade_submission method will be useful here!



- (f) (1.0 pt) Congratulations on implementing the Question and Exam classes! C88C TAs have one last question about the design of these classes. Currently, neither Question nor Exam inherit from each other. Should Question be a subclass of Exam?
 - \bigcirc No, the Question class implements methods that Exams should not have
 - \bigcirc No, the Exam class implements methods that Questions should not have
 - Yes, a Question is a type of Exam

11. (5.0 points) Tree Sort

Write a generator function, tree_sort, that takes in a Tree instance whose values are integers and yields all values from the tree in ascending order. You may assume that all values in the tree are unique.

```
def tree_sort(t):
    .....
    >>> t = Tree(1, [Tree(3, [Tree(4)]), Tree(2), Tree(6, [Tree(5)])])
    >>> for val in tree_sort(t):
            print(val)
    . . .
    . . .
    1
    2
    3
    4
    5
    6
    .....
    # create a list of generators, one for each branch
    sorted_branches = [tree_sort(b) for b in t.branches]
    # smallest values from each branch
    next_smallest = [next(gen) for gen in sorted_branches]
    value_yielded = False
    while len(next_smallest) > 0:
        # find the index of the smallest value from the branches
        min_index = min(range(len(next_smallest)), key=lambda i: ____(a)____)
        if not value_yielded and ____(b)____:
            yield t.value
            value_yielded = True
        yield ____(c)____
        try:
            # update the value at the yielded position
            next_smallest[min_index] = ____(d)____
        except StopIteration: # if no elements left in the generator
            next_smallest.____(e)____(min_index)
            sorted_branches.____(e)____(min_index)
    # yield the value of t if it is not yielded during the while loop
    if not value_yielded:
        yield t.value
(a) (1.0 pt) Which of the following can fill in blank (a)?
    O next(sorted_branches[i])
    () i

    next_smallest[i]

    sorted_branches[i]

(b) (1.0 pt) Fill in blank (b)
```

- (c) (1.0 pt) Fill in blank (c)
- (d) (1.0 pt) Fill in blank (d)
- (e) (1.0 pt) Which of the following can fill in blank (e)? The two blanks labeled (e) in the skeleton are supposed to have the same solution.
 - \bigcirc append
 - \bigcirc extend
 - \bigcirc remove
 - \bigcirc pop

12. (4.0 points) JoJo's Bizarre Squared-venture

Jolyne and Johnny are trying to compare different ways of squaring a positive number n. Answer the following questions with the WORST-CASE time complexity of each function. Assume each basic operation (addition, multiplication, assignment) takes constant time.

```
(a) (1.0 pt)
```

```
def squared_platinum(n):
        res = 0
        for za_warudo in range(n):
             res += n
         return res
    O O(1)
    () O(n)
    \bigcirc O(log(n))
    \bigcirc O(n^2)
    ○ 0(2^n)
(b) (1.0 pt)
    def squared-mit_purple(n):
        return n * n
    \bigcirc O(log(n))
    ○ 0(2^n)
    () O(n)
    0 0(1)
    \bigcirc O(n^2)
(c) (1.0 pt)
    def squared_experience(n):
         if n % 2 == 0:
             return 4 * square(n // 2)
        return n * n
    \bigcirc O(n)
    \bigcirc O(n^2)
    ○ 0(2^n)
    \bigcirc O(1)
    \bigcirc O(log(n))
```

(d) (1.0 pt)

```
def squared-y_diamond(n):
    res = 0
    for kira_queen in range(n):
        for j in range(n):
            res += 1
    return res
    O(log(n))
```

- () O(n^2)
- 0(1)
- \bigcirc O(n)
- 0(2^n)

13. (10.0 points) Froggy Friends

You have quirky friends who give off very interesting vibes. You have a table friends that contains demographic information about your friends, including the column animal which is what type of animal energy you think they give off the most, e.g. golden retriever energy. You also have a table animals that describes each animal, the animal column in friends corresponds to the animal column in animals. Not all rows are shown for brevity, but your code should work even if there are more rows (no hardcoding to match output).

friends

	name	age year	animal
Jade	18	Freshman	Frog
Shumin	ng 20	Junior	Prairie Dog
Jay	19	Sophomore	e Capybara
Annie	19	Sophomore	e Cat
Emma	20	Junior	Cat

animals

animal	sound	size	color
Frog	ribbit	tiny	green
Prairie Dog	bark	small	brown
Capybara	bark	large	brown
Cat	meow	small	black

- (a) (2.0 pt) Write a query to output the name and year of all friends from friends that have "Frog" as their animal. Intended output:
 - Jade Freshman

SELECT
FROM
WHERE

(b) (3.0 pt) Write a query to output the animal and the average age as avg_age of your friends for each animal and ordered by the avg_age descending. *Hint: Use AVG*

Intended output:

animal	avg_age
Prairie Dog	g 20
Cat	19.5
Capybara	19
Frog	18

SELECT	
FROM	
GROUP BY	
ORDER BY	

(c) (5.0 pt) Write a query to output the sound and count of each sound corresponding to the animal of each friend in friends, ordered by the count ascending. *Hint: You will have to join the two tables and use COUNT(*)*.

Intended output:

sound	COUNT	
ribbit	1	
bark	2	
meow	2	

SELECT
FROM,,
WHERE
GROUP BY
ORDER BY

14. (0.0 points) End! (Optional)

(a) Draw your favorite staff member or tell us a joke!

No more questions.